

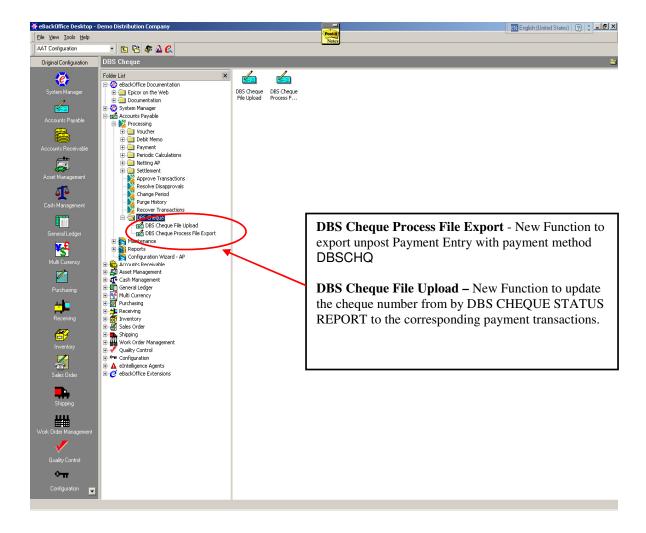


Data World Solutions Ltd.

Epicor Interface File to DBS Cheque Printing

DWS-SO060510-4 Page 1 of 13

A. Interface File to DBS Cheque Printing



DWS-SO060510-4 Page 2 of 13

💋 DBS Cheque Export - Demo Distribution Company <u>File Edit View Tools Windows Help</u> Range All From Through ✓ Cash Account 11010-000-0000 11200-200-SFWE A8C001 100ABW ✓ Vendor Code Control Number DISB0000103 DISB0000438 ✓ Doc Number WIRE000010 1993/01/01 2006/12/31 ✓ Doc Date Export

Export Unpost Payment transaction to DBS Cheque process file.

New Screen for user to select the range of unpost Payment transaction with Payment Method DBSCHQ to be exported. All unposted payment transaction will be exported if they meet the combination of above criteria. The Hold Flag and Print Flag for the transaction being exported will be mark as 1 and 3 respectively.

?字 🗆

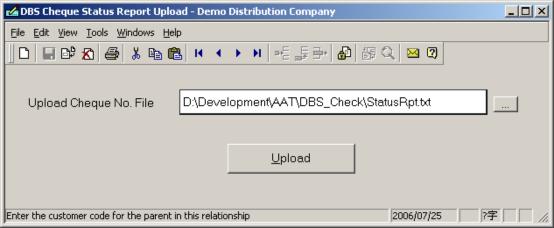
2006/07/25

The file exported and generated will be according to the format provided by DBS (Appendix A).

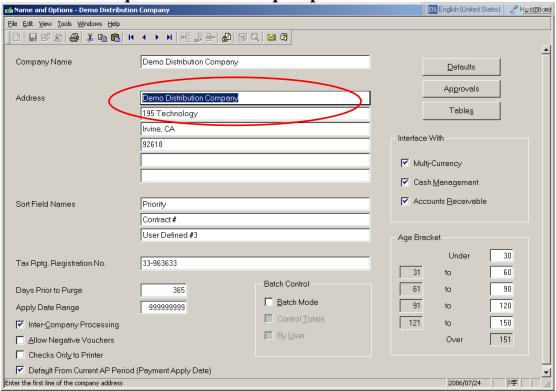
Press to start posting

DWS-SO060510-4 Page 3 of 13

Upload the status report provided from DBS



Information required for the ChequeXpress File format.



File Header : Customer Name Line 1 = AP Name & Option : Address Line 1 **File Header : Customer Name Line 2 =** AP Name & Option : Address Line 2

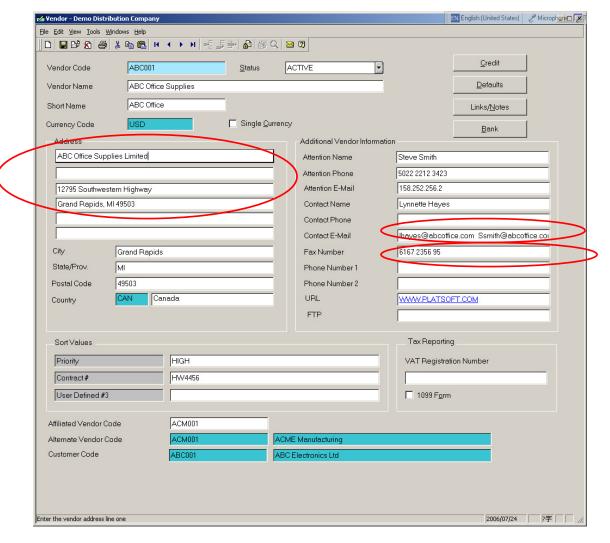
DWS-S0060510-4 Page 4 of 13

🕍 Cash Account - Demo Distribution Co	mpany			EN English (United States)	Micropbone
<u>File Edit View Tools Windows Help</u>					
	(← ▶) === [;] ; ; ; ; ;	⊠ ?			
Cash Account Code	11040-000-0000				_
Description	Bank of London Operating		Next Check No.		5001
Bank Name	Bank of London		Mask	BOL#####	
Currency Code	GBP	Additional Bank Information	1		
Address		Attention Name	James Smyth		
Bank of London		Attention Phone			
25 Brookshire Road		Contact Name	Margaret Che	sterfield	
London		Contact Phone			
		Fax Number			
		Phone Number 1			
		Phone Number 2			
Sort Values			Stop Paymen	t Fee	
Priority				£10.00	
Contract #			Charge Accou	ınt	
User Defined #3			72000-000-00	00	
Bank Account	Transit Number	Al	BA/Routing Numbe	er	
01645101234567890123					
Enter the bank address line one				2006/07/24	字 //

File Header: Debit Account (Bank ID) = First 3 chars of Bank Account
File Header: Debit Account (Branch Code) = 4th – 6th chars of Bank Account
File Header: Customer Debit Account Number = Last 14 chars of Bank Account

File Header: Customer Debit (Currency Code) = Currency Code

DWS-SO060510-4 Page 5 of 13



Detail Record (PR): Beneficiary Name Line 1 = First 35 chars of Address Line 1 **Detail Record (PR): Beneficiary Name Line 2** = Last 5 chars of Address Line 1 + First 30 chars of Address Line 2

Detail Record (PR) : Internet Address = Contact Email

Detail Record (P1): Beneficiary Address Line 1 = Address Line 3

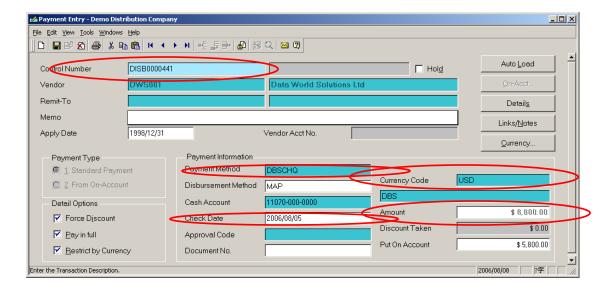
Detail Record (P1): Beneficiary Address Line 2 = Address Line 4

Detail Record (P1): Beneficiary Address Line 3 = Address Line 5

Detail Record (P1): Beneficiary Address Line 4 = Address Line 6

Detail Record (P1): Fax Number = First 15 chars of Fax Number

DWS-S0060510-4 Page 6 of 13



Detail Record (PR) : Value Date = Check Date

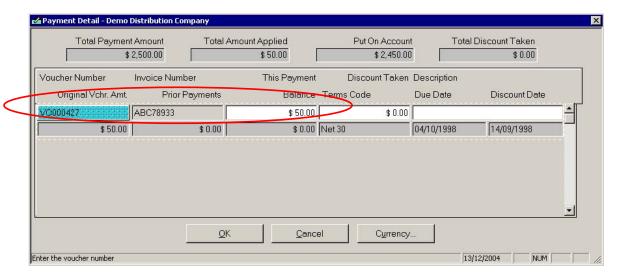
Detail Record (PR): Transaction Currency = Currency Code

Detail Record (PR): Transaction Amount = Amount

Detail Record (PR): Customer Reference No. = Control Number

Detail Record (P1): Check Disbursement Method = Disbursement Method

Detail Record – DT/Subtype –RD (Standard Remittance Details)



Detail Record (RD): The remittance detail will contain the Voucher Number, Invoice Number, and Payment amount applied in payment detail.

DWS-SO060510-4 Page 7 of 13

$\label{eq:Appendix A: File format provided from DBS.}$

File Header Record (FH)

Data Elements	Field Length	Mandatory(M)/ Optional(O)	Position	Remarks
Record ID	2	M	001 – 002	= 'FH'
Business Date	8	M	003 – 010	Business date In YYYYMMDD
File Creation Time	6	M	011 – 016	24 hours time format in HHMMSS
Customer Name Line 1	35	M	017 – 051	Ordering Customer (Payer) name
Customer Name Line 2	35	О	052 – 086	Ordering Customer (Payer) name
Debit Account (Bank ID)	3	M	087 - 089	Ordering Customer debit account (control one - bank id, eg. 016)
Debit Account (Currency code)	3	M	090 - 092	Ordering Customer debit account (control two - currency code, eg. HKD)
Debit Account (Branch code)	3	M	093 - 095	Ordering Customer debit account (control three - branch code, eg. 451)
Customer Debit Account Number	14	M	096 – 109	Ordering Customer debit account number (left justified with trailing spaces)
Payment Type	3	M	110 – 112	CHQ - for check

File Trailer Record (FT)

Data	Field Length	Mandatory(M)/	Position	Remarks
Elements		Optional(O)		
Record ID	2	M	001 - 002	= 'FT'
Total Records	10	M	003 - 012	Total number of Records including ALL headers & trailers
				(right justified with leading zeros)
	22			
File Lleeb Tetal	20	M	013 - 032	File Hash Total for ALL ' DT (PR)' records in the File.
File Hash Total				
				Summation of all transaction amount.
				e.g. total amount = 12345.60
				it is stored as 0000000000001234560
				(right justified with leading zeros and 2 decimal place)

Detail Record - DT / Subtype - PR (Payment Detail)

Data	Field Length	Mandatory(M)/	Position	Remarks
Elements		Optional(O)		
Record ID	2	M	001 - 002	= 'DT'
Subtype	2	M	003 - 004	= 'PR';
				for Payments Details
Payments	6	M	005 - 010	Sequence of Payments Details within a Batch; Must start from 1
Sequence				for every Batch.
				Associated 'P1', 'RD' records should have the same Payments
				Sequence. (right justified with leading zeros)
				e.g 000001
Value Date	8	M	011 - 018	Value Date of Payment;
				In YYYYMMDD
Transaction	3	M	019 - 021	Transaction Currency Code in Swift Standard
Currency				e.g. HKD
Transaction	15	M	022 - 036	Payment amount with 2 decimal place
Amount				(right justified with leading zeros)
				e.g. HKD123.40 is stored as 00000000012340
				HKD123 is stored as 00000000012300
Customer	16	О	037 - 052	Customer Reference
Reference No.				
Beneficiary	35	M	053 - 087	Name of Ultimate Beneficiary
Name Line 1				
Beneficiary	35	О	088 - 122	Name of Ultimate Beneficiary
Name Line 2			100 100	
Internet	60	О	123 - 182	Internet Address (left justified nedded with energy)
Address			100 100	(left justified padded with space)
Number of Remittance	6	M	183 - 188	No. of Remittance Details ('RD/R1') records associated with this payment;
Details Records				(right justified with leading zeros)
			1	(1.5.1. Justine Will Leading 2010)

				e.g. if there are 3 remittance records, it is stored as '000003'; if there is no remittance record, it is stored as '000000'
Reserved	12	0	189 - 200	Reserved for Future Use

Detail Record – DT / Subtype – P1 (Payment Detail)

Data Elements	Field Length	Mandatory(M)/ Optional(O)	Position	Remarks
Record ID	2	M	001-002	= 'DT'
Subtype	2	M	003-004	= 'P1'; for Payments Details 1
Payment	6	M	005-010	Must be same as associated PR payment sequence
Sequence				(right justified with leading zeros)
				e.g. 000001
Beneficiary	35	M	011- 045	Beneficiary Address Line 1
Address Lines 1				
Beneficiary	35	О	046- 080	Beneficiary Address Line 2
Address Lines 2				
Beneficiary	35	О	081- 115	Beneficiary Address Line 3
Address Lines 3				
Beneficiary	35	О	116- 150	Beneficiary Address Line 4
Address Lines 4				
Local / Overseas	1	M	151- 151	Local / Oversea Address indicator
Address				L - Local
		_		O - Oversea
Fax Number	15	О	152- 166	Beneficiary Fax Number
C. I. E ID.	4	3.4	167 170	(left justified padded with space) ='FM01'
Sub-Format ID	4	M	167- 170	
Check	3	M	171- 173	HLD – Hold for Pickup
Disbursement				MAP – Mail to Payee
Method				MAR – Mail to Payer
				MPE – Courier to Payee
D' I II	20		174 100	MPR – Courier to Payer This is used for Chague Dishuranment Method, LILD
Pick Up	20	О	174- 193	This is used for Cheque Disbursement Method=HLD. (left justified padded with space)
Location				(1611 Justiffed padded with space)

Detail Record – DT / Subtype – RD (Standard Remittance Details)

Data Elements	Field Length	Mandatory(M)/ Optional(O)	Position	Remarks
Record ID	2	M	001 – 002	= 'DT'
Subtype	2	M	003 – 004	= 'RD'; for Remittance Details
Payments Sequence	6	М	005 – 010	Must be same as associated PR payment sequence (right justified with leading zeros) e.g. 000001
Record Sequence	6	M	011 – 016	Must start from 1 for the associated 'PR' record (right justified with leading zeros)
Line-Type Indicator	2	M	017 – 018	'01' – print Remittance Detail Line '02' – print a Blank Line '03' – print a Page Break after printing Remittance Detail Line
Remittance Details	160	O	019 – 178	Remittance Detail Line (Only required for line-type indicator = 01, 03) (left justified padded with space) If RD Format Type = '01', only 80 columns are filled. If RD Format Type = '02', only 140 columns are filled.
RD Format Type	2	M	179 – 180	'01' - Standard RD (80 columns per line) '02' - RD with maximum of 140 columns per line and should be printed in smaller fonts
Reserved	20	0	181 – 200	Reserved for Future Use